

### Walking Tasks Experienced by Communityliving Individuals with Chronic Stroke

National Traffic Injury Rehabilitation Hospital Kim Dong-kyu, PT, PhD





Introduction

**Methods** 

Results

Discussion

Conclusions

Kim Dong-Kyu, PT, PhD



# INTRODUCTION

### Introduction



ADL performance level and quality of life are closely related to independence in walking.

Therefore, recovery of walking ability is a very important goal in stroke rehabilitation.

(Kijima et al., 2018)





As a result of physical and cognitive impairments, people with chronic stroke experience more difficulties in walking than healthy adults of their age.

(Sheffler & Chae, 2015)

Walking speed and endurance are remarkably decreased after stroke, adapting to environmental barriers in the community, such as irregular surfaces, stairs and ramps, and obstacles, is not easy.

(Eckardt & Kibele, 2017; Ng et al., 2013)

Kim Dong-Kyu, PT, PhD

### Introduction

Despite these limitations, most patients achieve a functional level of walking during rehabilitation.

(Pohl et al., 2002)

한국신경근육물리치료학회

Korean Academy of Neuromuscular Physical Therapy





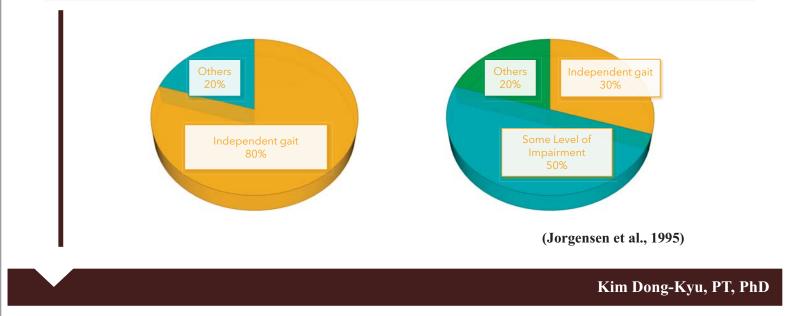
However, this does not assure safety while walking in the community.

As there are various complex and challenging tasks related to walking, community ambulation requires relatively greater functional ability and cognitive effort than walking indoors.

Kim Dong-Kyu, PT, PhD











#### Only 30–50% of stroke victims

are capable of community ambulation, an important indicator of the activities and participation domains of the International Classifcation of Functioning, Disability and Health (ICF).

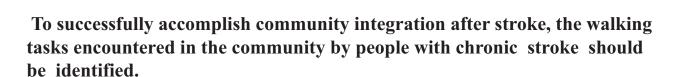
(Harvey, 2015)

한국신경근육물리치료학회

Korean Academy of Neuromuscular Physical Therapy

Kim Dong-Kyu, PT, PhD

### Introduction



- Speed (Perry et al., 1995)
- Distance (Lee et al., 2015)
- Ability to walk on a ramp (Hammel et al., 2015)
- 8 Dimensions factors (Patla & Shumway-Cook, 1999)



Based on the principles of motor learning to demonstrate task-specific effects, better solutions are needed to promote walking skills that are associated with community ambulation in stroke rehabilitation. (Dean et al., 2000)

Introduction

However, clinicians have frequently adopted evaluations and interventions only in an indoor setting; hence, it is difficult to precisely estimate their ability to walk in the community.

(Park et al., 2013)

Kim Dong-Kyu, PT, PhD

<section-header><section-header><section-header>





Identifying walking tasks frequently experienced among people with chronic stroke in the community will help develop optimal approaches to facilitate their return to premorbid life.

However, to the best of our knowledge, no studies have achieved this.

Kim Dong-Kyu, PT, PhD

### Introduction



#### This study had two main purposes:

To develop a community ambulation survey by testing its content and concurrent validities after modifying the previous walking survey

To determine the necessary walking skills for community ambulation of individuals diagnosed with chronic stroke, by comparing their participation with that of age-matched older adults.



# METHODS





All participants lived in a city with population of >1,000,000 people, and were samples of convenience.

Representing a relatively well-established public transportation system and amenities considering convenience from urban environments.



## Methods

**Participants (People with chronic stroke)** 

(1) >6 months since stroke onset

(2) The ability to walk independently in the community with or without walking aids (grade 5 in the Functional Ambulation Category)

(3) No cognitive impairments (>24 points in the MMSE)

(4) No disease or injury other than stroke that impedes their walking.





Kim Dong-Kyu, PT, PhD

**Participants (Older adults)** 

Older adults were recruited from community groups of the two senior welfare centers, and were provided with presentations regarding the aim and procedure of the study.

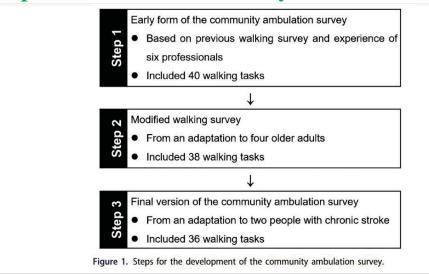
The older adult group was age-matched with the stroke group.

Older adults who had any disease or injury that affected their walking ability were excluded.

# Methods



#### **Development of the community ambulation survey**



#### Kim Dong-Kyu, PT, PhD

				3. Stairs					
1. Walking surfaces						None	1-3 times	4-9 times	≥10 times
	None	1-3 times	4-9 times	≥10 times					
a. Smooth					a. <6 steps up (e.g. steps to entryway)				
a. Smooth (e.g. even floor inside the building, tile, hardwood)									
					b. <6 steps down				
b. Rough					(e.g. steps from entryway)				
(e.g. concrete, sidewalk block, grass, asphalt)									
					c. 7-16 steps up (e.g. 1 flight of stairs)				
c. Slippery (e.g. wet ground, icy or snowy roads)									
(e.g. wet ground, ity of showy roads)					d. 7-16 steps down				
d. Soft					(e.g. 1 flight of stairs)				
(e.g. thick carper, sand, gym mat)									
e. Uneven					e. >16 steps up (e.g. >2 of flights)				
(e.g. unpaved or bumpy roads, gravel)					(e.g. >2 or hights)				
					f. >16 steps down				
				(e.g. >2 of flights)					
2. Doors									
	None	1-3 times	4-9 times	≥10 times	4. Crossways				
a. Doors that you open and close manually						None	1-3 times	4-9 times	≥10 times
(e.g. hinged or sliding doors)					a. Controlled				
b. Automatic					b. Uncontrolled				
(e.g. automatically open when people approach)					b. oncontrolled				
c. Power-assisted					c. Overpass				
(e.g. button controlled)									
					d. Underpass				
d. Revolving (e.g. doors in the building lobby)									
					1				

5. Carrying objects					g. Walking over and around obstacles (e.g. any objects on ground, road bump, door frame)			
a. Light objects	None	1-3 times	4-9 times	≥10 times	h. Dim lighting (e.g. walking at night, walking in the basement garage)			
(e.g. using one hand to carry hand bag or plastic bag) 					i. Walking with talking			
(e.g. using two hands to carry box or large bag) c. Pushing objects (e.g. shopping cart)					i. Manipulating objects (e.g. using a cell phone to call and send message)			
6. Skilled walking tasks				k. Crowded places e.g. shopping mall, mart, convenience store)				
	None	1-3 times	4-9 times	≥10 times	7. Distance			
a. Walking backwards						None	4-9 tim es	≥10 times
b. Walking sideways					a. <100m			
c. Fast walking (e.g. more than comfortable speed)					b. 100-300m			
d. Ramp/slope (e.g. inclined road up and down)					c. >300m			
e. Walking around the corner (e.g. right-angled corner, curb)								
f. Narrow spaces (e.g. alley, narrow gate and hall)								





Content validity and concurrent validity of the community ambulation survey

Four healthy older adults (two men and two women) who can walk independently and who were not involved in developing the survey were recruited to evaluate its content validity.

Four members (one physical therapist, two graduate school students, and one occupational therapist) of the committee videotaped the walking episodes of the participants for 12 h a day (8:00 am to 8:00 pm).





**Content validity and concurrent validity of the community ambulation survey** 

The videos were reviewed by all committee members to identify walking tasks experienced by participants, and to check if the tasks were acceptable in the community level.

To evaluate concurrent validity, four members of the committee followed four older adults for 12 h, after which the committee members independently completed the survey based on the walking tasks encountered by the participants.

A four-week period was required to test the content and concurrent validities.

Kim Dong-Kyu, PT, PhD





Content validity and concurrent validity of the community ambulation survey




Kim Dong-Kyu, PT, PhD

## **Methods**



Content validity and concurrent validity of the community ambulation survey



Kim Dong-Kyu, PT, PhD





Data collection and analysis

Data of the survey obtained from older adult and stroke groups were analyzed using SPSS (Statistical Package for Social Science, Chicago, IL) version 22.0.

Using Cohen's kappa coefficients, the agreement between two raters in terms of the responses on the community ambulation survey was determined to ensure its concurrent validity.

For each survey item, the numbers of participants were reported as proportions (%) of each frequency rating.

The frequency ratings were then compared between the older adult and stroke groups using the x2 test.

p<0.05.



# RESULTS





#### **General characteristics of participants**

Initially, 117 patients diagnosed with chronic stroke were recruited for this study.

15 declined to participate, and three were excluded because of their inability to walk. Furthermore, from 147 older adults, 40 (12 who did not understand what the walking tasks meant and how to answer the survey, eight who complained of back or limb pain, and 20 who had errors in filling out the survey) were excluded.

# Results



#### **General characteristics of participants**

Table 1. General characteristics of stroke and older adult groups.

Stroke ( <i>n</i> = 99)	Older adults ( $n = 107$ )
78/21	47/60
$61.04 \pm 2.53^{a}$	61.44 ± 1.59
32.37 ± 11.98	
80/19	
44/45	
	78/21 61.04 ± 2.53 <sup>a</sup> 32.37 ± 11.98 80/19

<sup>a</sup>Mean ± SD.

Kim Dong-Kyu, PT, PhD





Content validity and concurrent validity of the community ambulation survey

Based on the surveys completed by the participants and the committee members, the average agreement was reported as  $86.10 \pm 5.07\%$  of the total.

 Table 2. Kappa coefficients and standard errors for four older adults in testing concurrent validity of the community ambulation survey.

	, ,	,		
Participants	Kappa coefficient	Standard error	95% CI	
1	0.873	0.069	0.892-1.000	
2	0.750	0.094	0.522-0.919	
3	0.829	0.079	0.667-0.999	
4	0.737	0.086	0.558-0.916	





#### Content validity and concurrent validity of the community ambulation survey

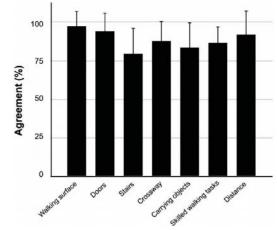


Figure 2. Concurrent validity of the community ambulation survey.

Kim Dong-Kyu, PT, PhD





Comparison of the rate of encountering walking tasks between participants in the older adult and stroke groups

The rate of encountering walking tasks was significantly different between the older adult and stroke groups.

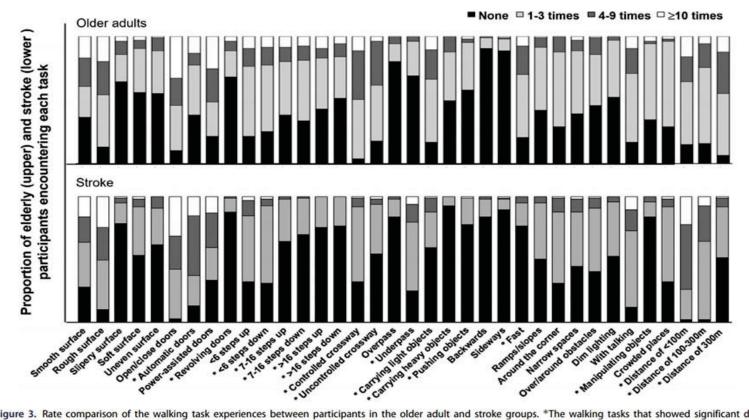


Figure 3. Rate comparison of the walking task experiences between participants in the older adult and stroke groups. \*The walking tasks that showed significant differences between participants in the older adult and stroke groups.



# DISCUSSION



The findings of this study indicate that the community ambulation survey is valid for clinical use, and that people with chronic stroke tend to participate less frequently in challenging tasks that require more physical and cognitive efforts, including going up and down the stairs, using crossways, carrying objects, and walking at a fast pace or for long distances, than older adults.

Kim Dong-Kyu, PT, PhD

### Discussion



As the final goal of stroke rehabilitation, community reintegration can be accomplished by restoring independent walking and participating in various community activities.

This implies that gait training after stroke should address many factors that influence efficient and safe community ambulation.

Therefore, identifying the necessary walking skills and tasks for community ambulation, and subsequently including them in gait training, is important to maximize the benefits of rehabilitation (Dean et al., 2000)



In this study, the results from the doors category showed that people with chronic stroke more frequently use automatic doors than older adults.

Automatic doors are beneficial because they do not require additional efforts.

In contrast, it was less frequent for people in the stroke group to use a revolving door when entering and exiting public facilities and places in the community.

#### Kim Dong-Kyu, PT, PhD

### Discussion



People with chronic stroke showed less frequent participation in tasks related to going up and down stairs, except for stairs with <6 steps.

People with chronic stroke have commonly reported difficulties in going up and down the stairs because of functional declines caused by negative changes in balance and motor control.

To assure community reintegration after stroke, the natural course of free ambulation frequently involves overcoming stairs, which should be considered as one of the main issues in creating better rehabilitation strategies.



The most important goal is to assure safety while walking; therefore, attention must be paid when walking across roads with or without traffic signals.

Walking on the crossways requires a higher walking speed and more skillful maneuvers in order to complete them without any difficulty.

However, after stroke, the resulting decreased walking speed and endurance are not sufficient to cross roads without any difficulty.

#### Kim Dong-Kyu, PT, PhD

### Discussion



The stroke group appeared to participate less frequently in tasks related to crossways than the older adult group, more frequently using underpasses instead.

Many support systems for the convenient and safe ambulation of weak pedestrians in the community have appeared.

Our results indicate that people with chronic stroke use a relatively easy and safe strategy to cross roads.



Muscle weakness and spasticity impair fine motor control of the affected hand, resulting in a remarkable decrease in grasp and prehension functions.

(Parry et al., 2019) For these reasons, people with chronic stroke experience great difficulty in performing simultaneous work while walking.

(Pang et al., 2018)

The results of this study revealed that people with chronic stroke are less likely to participate in dual tasks, such as carrying light and heavy objects while walking, as well as in manipulating objects in the skilled walking tasks category.

Kim Dong-Kyu, PT, PhD

### Discussion



In modern society, cell phones are already a daily necessity. However, it may be greatly challenging for people with chronic stroke to perform additional tasks when walking because this requires higher levels of physical and cognitive demands to handle more complex motor control processes.

(Peters et al., 2019)

Although clinicians have used dual task training for stroke rehabilitation in many different forms to benefit from its application, our findings suggest that their ability to perform dual tasks when walking has room for improvement.

(Bhalla et al., 2010)



After stroke, cognitive impairment is a negative factor that limits the attention process and executive function when performing functional movements and daily activities.

The results of this study revealed that people with chronic stroke are less likely to participate in dual tasks, such as carrying light and heavy objects while walking, as well as in manipulating objects in the skilled walking tasks category.



### Discussion



After stroke, walking speeds become noticeably decreased, thereby reducing the tolerance to walk long distances.

In general, walking speed and distance have been considered as important parameters for predicting the ability of community ambulation after stroke, with a standard speed and distance of >0.8 m/s and >300 m, respectively.

(Perry et al., 1995) (Hill et al., 1997)



#### **10MWT**

> 0.4 m/s	Household Ambulation
0.4 ~ 0.79 m/s	Limited Community Ambulation
< 0.8 m/s	Full Community Ambulation

#### **6MWT**

Male = (7.57 x height) - (5.02 x age) - (1.76 x weight) - 309mFemale = (2.11 x height) - (2.29 x weight) - (5.78 x age) + 667m

Kim Dong-Kyu, PT, PhD





The stroke group preferred to walk relatively shorter distances, indicating that they rarely walk long distances (>300 m) without rest.

This suggests that a decline in aerobic fitness after stroke should be addressed to assure free walking in the community even if they are able to walk independently in the community.



Limitation

A community ambulation survey was developed based on walking episodes encountered by participants living only in large cities.

This study only included people with chronic stroke who were able to walk in the community, our findings do not support the results from patients with lower functional levels.

This study identified the frequency of the patients' participation in walking tasks within a community.

Kim Dong-Kyu, PT, PhD



# CONCLUSION





In stroke rehabilitation, recent evidence supports the use of task- oriented training to promote the ability to perform activities in daily life, which helps to return to premorbid life.

However, people with chronic stroke are more likely to avoid challenging tasks during community ambulation. Therefore, it is important to identify these required tasks, so as to include them in the training process during rehabilitation.

#### Kim Dong-Kyu, PT, PhD

### Conclusion



In our findings, people with chronic stroke showed less frequent participation in walking tasks such as using stairs, using crossways, carrying objects, and walking fast and long distances, which are challenging for them.

These findings suggest that people with chronic stroke prefer to participate in walking tasks which are easily accessible to them in the community. Therefore, to achieve the final goal of stroke rehabilitation, it is necessary to repeatedly practice these walking tasks in a routine rehabilitation schedule.

### <u>Reference</u>

- Alzahrani, M. A., Dean, C. M., &Ada, L. (2009). Ability to negotiate stairs predicts free-living physical activity in community-dwelling people with stroke: an observational study. *Australian Journal of Physiotherapy*, 55(4), 277-281.
- Bhalla, N., & Arumugam, N. (2010). Motor and cognitive rehabilitation in stroke and its influence on triple task performance. *Physiotherapy and Occupational Therapy*, 4(4), 67.
- Canning, C. G., Ada, L., & Paul, S. S. (2006). Is automaticity of walking regained after stroke?. Disability and rehabilitation, 28(2), 97-102.
- Christina, K. A., &Cavanagh, P. R. (2002). Ground reaction forces and frictional demands during stair descent: effects of age and illumination. *Gait* &posture, 15(2), 153-158.
- Cohen, J. (1960). A coefficient of agreement for nominal scales. Educational and psychological measurement, 20(1), 37-46.
- Dean, C. M., Richards, C. L., & Malouin, F. (2000). Task-related circuit training improves performance of locomotor tasks in chronic stroke: a randomized, controlled pilot trial. Archives of physical medicine and rehabilitation, 81(4), 409-417.
- Eckardt, N., & Kibele, A. (2017). Automatic identification of gait events during walking on uneven surfaces. Gait & posture, 52, 83-86.
- Eng, J. J., Chu, K. S., Dawson, A. S., Kim, C. M., & Hepburn, K. E. (2002). Functional walk tests in individuals with stroke: relation to perceived exertion and myocardial exertion. Stroke, 33(3), 756-761.
- Enright, P. L., &Sherrill, D. L. (1998). Reference equations for the six-minute walk in healthy adults. American journal of respiratory and critical care medicine, 158(5), 1384-1387.
- E. Mayo, N., Wood-Dauphinee, S., Ahmed, S., Carron, G., Higgins, J., Mcewen, S., &Salbach, N. (1999). Disablement following stroke. *Disability and rehabilitation*, 21(5-6), 258-268.
- Flansbjer, U. B., Downham, D., &Lexell, J. (2006). Knee muscle strength, gait performance, and perceived participation after stroke. Archives of physical medicine and rehabilitation, 87(7), 974-980.
- Folstein, M. F., Folstein, S. E., &McHugh, P. R. (1975). "Mini-mental state": a practical method for grading the cognitive state of patients for the clinician. *Journal of psychiatric research*, *12*(3), 189-198.

### <u>Reference</u>

- Green, J., Forster, A., Bogle, S., &Young, J. (2002). Physiotherapy for patients with mobility problems more than 1 year after stroke: a randomised controlled trial. *The Lancet*, *359*(9302), 199-203.
- Hammel, J., Magasi, S., Heinemann, A., Gray, D. B., Stark, S., Kisala, P., ... & Hahn, E. A. (2015). Environmental barriers and supports to everyday participation: a qualitative insider perspective from people with disabilities. *Archives of physical medicine and rehabilitation*, 96(4), 578-588.
- Hausdorff, J. M. (2005). Gait variability: methods, modeling and meaning. Journal of neuroengineering and rehabilitation, 2(1), 1-9.
- Hesse, S., Welz, A., Aßmann, E., Quentin, B., &Waldner, A. (2009). Fußgänger in Berlin nach einem Schlaganfall. Der Nervenarzt, 80(8), 953-958.
- Hill, K., Ellis, P., Bernhardt, J., Maggs, P., &Hull, S. (1997). Balance and mobility outcomes for stroke patients: a comprehensive audit. Australian Journal of Physiotherapy, 43(3), 173-180.
- Hsiao, H., Awad, L. N., Palmer, J. A., Higginson, J. S., &Binder-Macleod, S. A. (2016). Contribution of paretic and nonparetic limb peak propulsive forces to changes in walking speed in individuals poststroke. *Neurorehabilitation and neural repair*, 30(8), 743-752.
- Ilha, J., Meireles, A., de Freitas, G. R., do Espírito Santo, C. C., Machado-Pereira, N. A., Swarowsky, A., & Santos, A. R. S. (2019). Overground gait training promotes functional recovery and cortical neuroplasticity in an incomplete spinal cord injury model. *Life sciences*, 232, 116627.
- Ko, S. U., Jerome, G. J., Simonsick, E. M., Studenski, S., Hausdorff, J. M., & Ferrucci, L. (2018). Differential associations between dual-task walking abilities and usual gait patterns in healthy older adults—Results from the Baltimore Longitudinal Study of Aging. *Gait & posture*, *63*, 63-67.
- Lee, K. B., Lim, S. H., Ko, E. H., Kim, Y. S., Lee, K. S., & Hwang, B. Y. (2015). Factors related to community ambulation in patients with chronic stroke. *Topics in stroke rehabilitation*, 22(1), 63-71.
- Liu, Y. C., Yang, Y. R., Tsai, Y. A., &Wang, R. Y. (2017). Cognitive and motor dual task gait training improve dual task gait performance after stroke-A randomized controlled pilot trial. *Scientific reports*, 7(1), 1-8.
- Lord, S. E., McPherson, K., McNaughton, H. K., Rochester, L., &Weatherall, M. (2004). Community ambulation after stroke: how important and obtainable is it and what measures appear predictive?. Archives of physical medicine and rehabilitation, 85(2), 234-239.

#### <u>Reference</u>

- Mentiplay, B. F., Williams, G., Tan, D., Adair, B., Pua, Y. H., Bok, C. W., ... &Clark, R. A. (2019). Gait velocity and joint power generation after stroke: contribution of strength and balance. *American journal of physical medicine &rehabilitation*, 98(10), 841-849.
- Mossberg, K. A. (2003). Reliability of a timed walk test in persons with acquired brain injury. *American journal of physical medicine &rehabilitation*, 82(5), 385-390.
- Muroi, D., Ohtera, S., Kataoka, Y., Banno, M., Tsujimoto, Y., Tsujimoto, H., & Higuchi, T. (2019). Obstacle avoidance training for individuals with stroke: a systematic review and meta-analysis. *BMJ open*, 9(12).
- Musselman, K. E., &Yang, J. F. (2007). Walking tasks encountered by urban-dwelling adults and persons with incomplete spinal cord injuries. *Journal of rehabilitation medicine*, 39(7), 567-574.
- Ng, S. S., Ng, H. H., Chan, K. M., Lai, J. C., To, A. K., &Yeung, C. W. (2013). Reliability of the 12-step ascend and descend test and its correlation with motor function in people with chronic stroke. *Journal of rehabilitation medicine*, 45(2), 123-129.
- Onder, H., Guncu, O., Hasgul, B., Dayangac, I., & Gungorer, B. (2020). The Reliability of the Evaluation of Diffusion-Weighted Imaging in Suspected Stroke by Emergency Physicians. Journal of neurosciences in rural practice, 11(1), 151.
- Pang, M. Y. C., Yang, L., Ouyang, H., Lam, F. M. H., Huang, M., & Jehu, D. A. (2018). Dual-Task Exercise Reduces Cognitive-Motor Interference in Walking and Falls After Stroke: A Randomized Controlled Study. *Stroke*, *49*(12), 2990-2998.
- Parry, R., Macias Soria, S., Pradat-Diehl, P., Marchand-Pauvert, V., Jarrasse, N., & Roby-Brami, A. (2019). Effects of Hand Configuration on the Grasping, Holding, and Placement of an Instrumented Object in Patients With Hemiparesis. *Frontiers in neurology*, *10*, 240.
- Patterson, S. L., Forrester, L. W., Rodgers, M. M., Ryan, A. S., Ivey, F. M., Sorkin, J. D., & Macko, R. F. (2007). Determinants of walking function after stroke: differences by deficit severity. Archives of physical medicine and rehabilitation, 88(1), 115-119.
- Peters, S., Eng, J. J., Liu-Ambrose, T., Borich, M. R., Dao, E., Amanian, A., &Boyd, L. A. (2019). Brain activity associated with Dual-task performance of Ankle motor control during cognitive challenge. *Brain and behavior*, *9*(8), e01349.
- Perry, J., Garrett, M., Gronley, J. K., & Mulroy, S. J. (1995). Classification of walking handicap in the stroke population. Stroke, 26(6), 982-989.

#### <u>Reference</u>

- Mentiplay, B. F., Williams, G., Tan, D., Adair, B., Pua, Y. H., Bok, C. W., ... & Clark, R. A. (2019). Gait velocity and joint power generation after stroke: contribution of strength and balance. *American journal of physical medicine & rehabilitation*, *98*(10), 841-849.
- Mossberg, K. A. (2003). Reliability of a timed walk test in persons with acquired brain injury. *American journal of physical medicine & rehabilitation*, 82(5), 385-390.
- Muroi, D., Ohtera, S., Kataoka, Y., Banno, M., Tsujimoto, Y., Tsujimoto, H., & Higuchi, T. (2019). Obstacle avoidance training for individuals with stroke: a systematic review and meta-analysis. *BMJ open*, *9*(12).
- Musselman, K. E., &Yang, J. F. (2007). Walking tasks encountered by urban-dwelling adults and persons with incomplete spinal cord injuries. *Journal of rehabilitation medicine*, 39(7), 567-574.
- Ng, S. S., Ng, H. H., Chan, K. M., Lai, J. C., To, A. K., &Yeung, C. W. (2013). Reliability of the 12-step ascend and descend test and its correlation with motor function in people with chronic stroke. *Journal of rehabilitation medicine*, 45(2), 123-129.
- Onder, H., Guncu, O., Hasgul, B., Dayangac, I., & Gungorer, B. (2020). The Reliability of the Evaluation of Diffusion-Weighted Imaging in Suspected Stroke by Emergency Physicians. *Journal of neurosciences in rural practice*, **11**(1), 151.
- Pang, M. Y. C., Yang, L., Ouyang, H., Lam, F. M. H., Huang, M., &Jehu, D. A. (2018). Dual-Task Exercise Reduces Cognitive-Motor Interference in Walking and Falls After Stroke: A Randomized Controlled Study. *Stroke*, *49*(12), 2990-2998.
- Parry, R., Macias Soria, S., Pradat-Diehl, P., Marchand-Pauvert, V., Jarrasse, N., & Roby-Brami, A. (2019). Effects of Hand Configuration on the Grasping, Holding, and Placement of an Instrumented Object in Patients With Hemiparesis. *Frontiers in neurology*, *10*, 240.
- Patterson, S. L., Forrester, L. W., Rodgers, M. M., Ryan, A. S., Ivey, F. M., Sorkin, J. D., & Macko, R. F. (2007). Determinants of walking function after stroke: differences by deficit severity. Archives of physical medicine and rehabilitation, 88(1), 115-119.
- Peters, S., Eng, J. J., Liu-Ambrose, T., Borich, M. R., Dao, E., Amanian, A., &Boyd, L. A. (2019). Brain activity associated with Dual-task performance of Ankle motor control during cognitive challenge. *Brain and behavior*, *9*(8), e01349.
- Perry, J., Garrett, M., Gronley, J. K., & Mulroy, S. J. (1995). Classification of walking handicap in the stroke population. Stroke, 26(6), 982-989.



# Thank you For your Attention!!